Hybrid Pilot Metrics As of: Wednesday August 31st, 2016

- Total Cases Worked 3,4447
- Pilot target is **2,800**. **112%** progress to target.
- 3,132 Completed End to End (91%)
 - Intake: 485
 - Renewal: 1,478
 - Change: 1,169
- 170 Pending Reprocessing, 145 Tested and Passed
 - 115 Ready for re-processing
 - DHS (65), HSRI (28), EOHHS (22)
 - 55 Pending Fix

Total Lobby Tickets Issued



- **3,992** Lobby Tickets were issued at Pawtucket office
- 1,192 Lobby Tickets were issued at Providence office
- **380** Lobby Tickets were issued at Middletown office

- Avg. Daily Workers Participating



- DHS/EOHHS: 56 average daily workers
- HSRI: 4 average daily workers
 *Average Daily Workers increased due to Providence Office participation in Pilot

Total Documents Scanned

- **29,288**
- Pawtucket Office Scanning started on 7/25
- Central Scanning started on 8/1
- Middletown Office Scanning started on 8/23
- Currently, 0 pages to be indexed.

1

S

Offices

A

Hybrid Pilot Case Processing Progress – Summary Wednesday August 31st, 2016

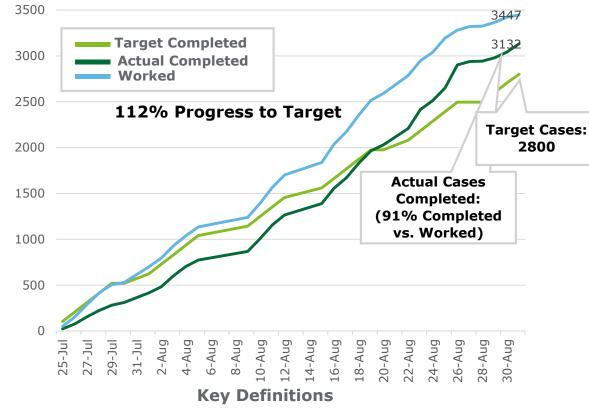
Daily Productivity

Description	DHS	HSRI	EOHHS	Total
Total Completed	36	19	36	91
Target Completed Cases	82	22	-	104
Delta	-46	-3	+36	-13
Total Workers that Completed Cases	6	3	5	14
Cases per Worker Logged In	6	6.3	7.2	3.2

* DHS Pilot Activities for 8/30 focused on retest of existing defects, not case completion. 31 defects were rested and passed, 13 were rejected, 16 were unable to be tested (ex. No case number in JIRA)

Weekly Productivity Trend

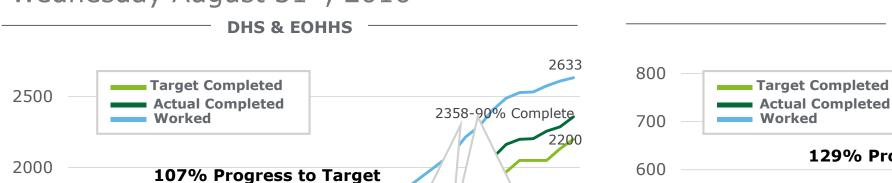
Day	DHS	HSRI	EOHHS	Total
8/25/16	77	36	23	137
8/26/16	88	157	47	282
8/29/16	27	11	30	68
8/30/16	0	5	30	35
8/31/2016	36	19	36	91
Daily Average	46	46	33	123

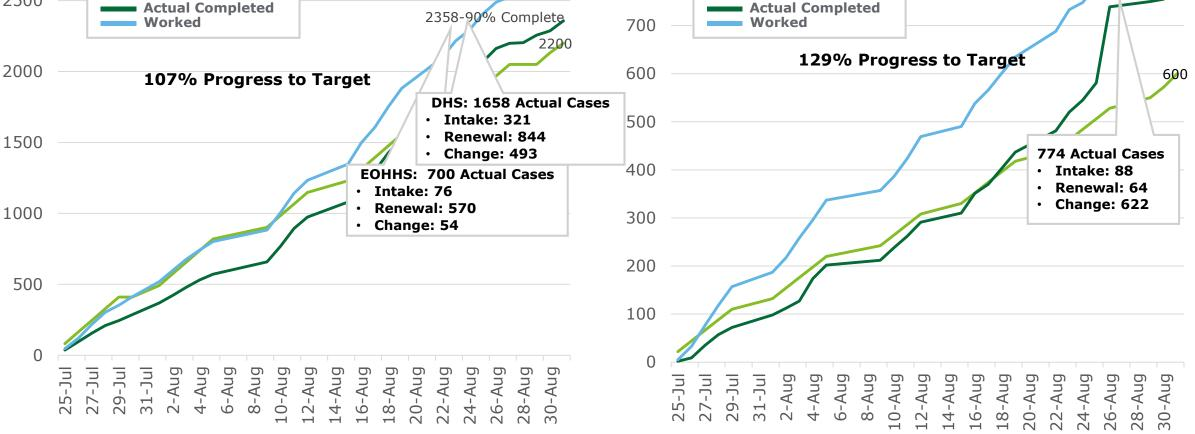


Overall Progress Towards Target

Term	Definition
Completed Cases	Case transaction has been completed or is pending client verification
Workers that Completed Cases	Number of workers who completed at least one case on Case Results Sheet

Hybrid Pilot Case Processing Progress – Details Wednesday August 31st, 2016





HSRI

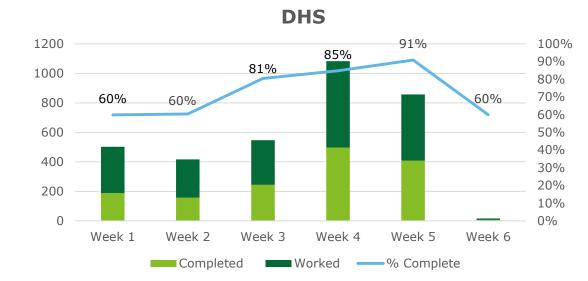
814

774-95% Complete

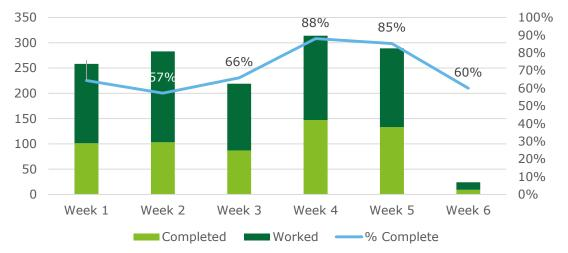
Appendix



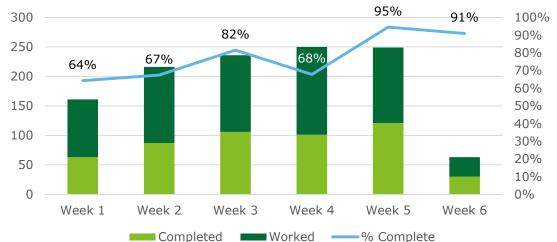
Weekly Trend – New Cases Processed per week

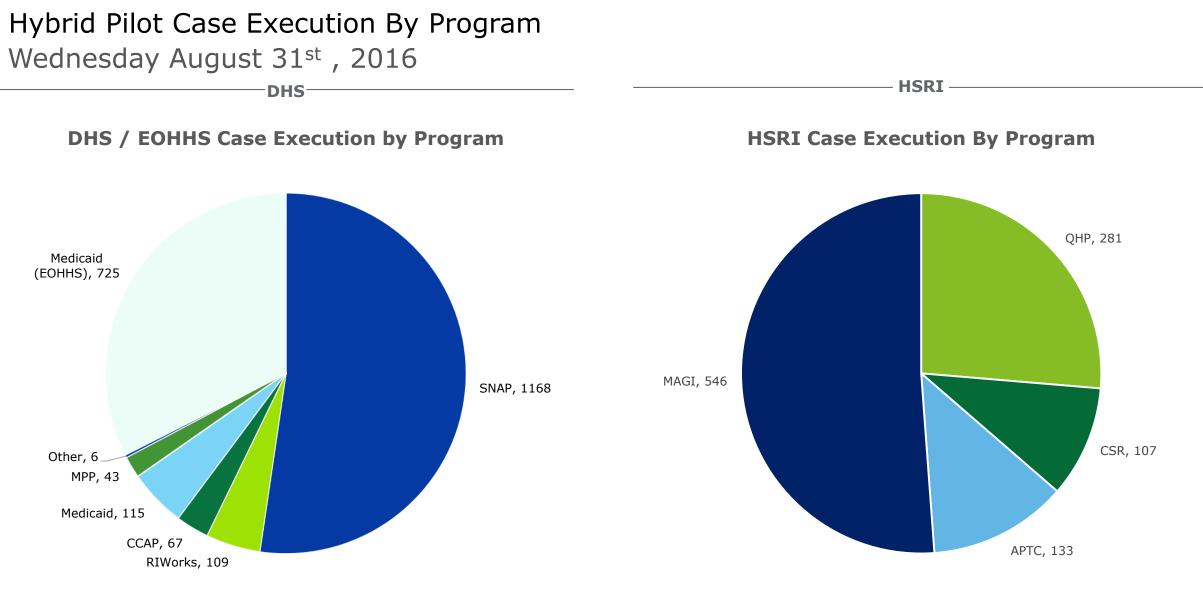


HSRI









*Other includes SSP (0), GPA (3), GPA Burial (3)

*For mixed households, each program is counted individually in the above totals